# Healthwatch Board meeting 13 June 2016 Trend analysis - paper 6 Presented by: Steph Edusei



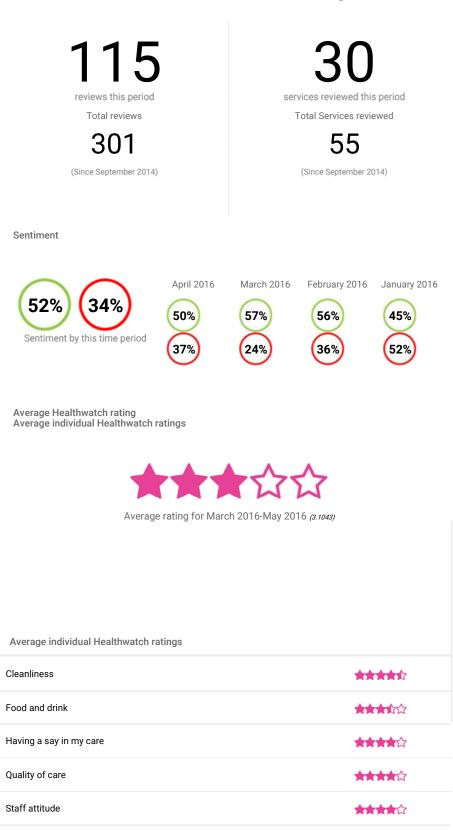
Members of the Board are asked to:

• Note the contents of the report

This report includes data from user reviews and Friends and Family Test ratings on the feedback centre and from MoodRaker (trawls all online sources for intelligence about services in Newcastle) from March to May 2016.

A summary of key data is also included, covering 1 January 2016 to 31 March 2016.

#### **Services reviewed March to May 2016**

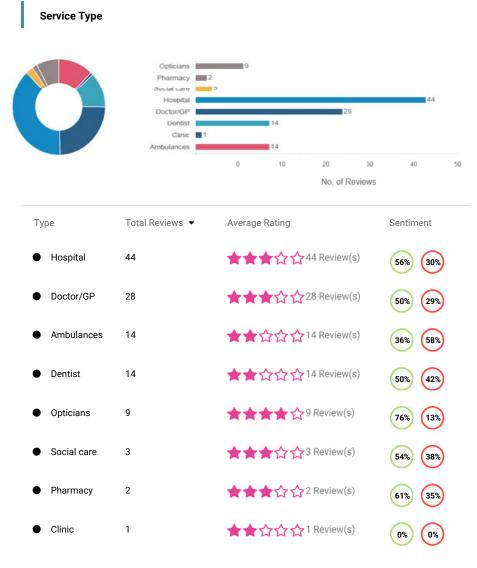


Staffing levels

\*\*\*

Themes								
		Top 6 themes by	number of revie	WS				
Medication								
Facilities and surroundings								
Administration								
Staff	-							
Access to services								
Treatment and care								
0 5	10	15 20	25 30	35	40	45	50	55
		Positive Negative	Neutral	Not-tagged				
Theme name	Reviews •	Positive	Negative	Neutral				
• Treatment and care	54	69% 🕐	31% 🕡	- 0	Sub-The	mes >		
Effectiveness		5		80% 🙆	20% 🖓	0% 🕘		
Experience		34		62% 🕚	35% 🕢	3% 🖸		
Quality		8		63% 🙆	38% 📿	0% 🔘		
Treatment explanation		2		100% 🜔	0% 😱	0% 🔘		
General		10		80% 🕐	20% 🕡	0% 🕘		
Access to services	48	17% 🙆	75% 🕢	8% 🔘	Sub-The	mes >		
Convenience/distance to travel		2		0% 🕐	50% 🕡	50%		
Information and advice		2		0% 🚹	100% 😨	0% 🔘		
Suitability of provider		8		0% 🕐	100% 😨	0% 🔘		
Waiting times		27		19% 🕚	74% 😱	7% 🖸		
Dentistry		2		0% 🕐	50% 😡	50% 🔘		
GPs		1		100% 🕐	0% 🕢	0% 🖸		
Hospital services		2		50% 🕚	0% 🕡	50% 💽		
Pharmacies		2		50% 🕜	50% 🕡	0% 🔘		
For people with a sensory disability		2		0% 🕐	100% 💽	0% 🔘		
General		3		0% 🕐	100% 😨	0% 🔘		
Staff	43	56% 🕐	42% 🕡	2%	Sub-The	mes >		

Attitudes		23		70% 🕐	30% 🕡	0% 💽
Staffing levels		4		0% 🕐	100% 🕗	0% 🔘
Suitability		2		0% 🜔	100% 💽	0% 🕘
Training & development		5		20% 🕐	80% 😡	0% 🔘
General		11		73% 🚹	18% 🕢	9% 🔘
<ul> <li>Administration</li> </ul>	7	57% 🕜	29% 😱	14% 🕘	Sub-The	emes >
Appointment availability		5		60% 🕐	20%	20%
Booking appointments		2		50% 🕚	50% 🕡	0%
Management of service		1		100% 🕚	0% 🖓	0% 🖸
• Facilities and surroundings	5	40% 🕐	60% 🖓	- 0	Sub-The	emes >
Buildings and infrastructure		2		0% 🜔	100% 🕡	0%
Equipment		2		100% 🕚	0% 💽	0%
General		1		0% 🕐	100% 🕢	0%
Medication	3	- 🔿	100% 😱	- 0	Sub-The	emes >
Medicines management		2		0% 🕐	100% 😱	0% 🔘
Pharmacy repeat prescriptions		1		0% 🕐	100% 🖓	0% 🔘
• Finance	2	- 🔿	100% 😱	- 0	Sub-The	emes >
Fees/charges		2		0% 🕑	100% 🕜	0% 🔘
Dignity and respect	2	- 🔿	100% 🕡	- 0	Sub-The	emes >
Privacy		1		0% 🙆	100% 🕡	0% 🕘
Death of a service user		1		0% 🜔	100% 😱	0% 🔘
Transport	2	- 🔿	100% 💽	- 0	Sub-The	emes >
Patient Transport Service		2		0% 🜔	100% 😱	0% 🔘
Diagnosis/assessment	1	100% 🕚	- 🔾	- 0	Sub-The	emes >
General		1		100% 🕐	0%	0% 💽
Communication	1	- 🔿	100% 😱	- 0	Sub-The	emes >
Lack of		1		0% 🕐	100% 🕢	0% 🔘



Source

Source name	Total reviews 🔻	Average Rating	Sentiment
• Event - HWN	90	★★☆☆☆ <sup>90 Reviews</sup>	53% (31%)
Feedback Centre	21	★★★☆☆21 Reviews	54% 37%
• Other	2	★★☆☆☆2 Reviews	28% 71%
HWN website	1	1 Reviews	34% 59%
HWN phone	1	★☆☆☆☆1 Reviews	33% 65%

#### Service Experience Watchlist

Keyes Eyecare

F Robson & Co

Watch Dental - Grainger

Benfield Park Medical Group

Sentiment - Positive		Sen	timent - Negative	
Prospect Medical G	Group 96%	۲	Absolute Quality Care	78%
Grange Dental Cent	ire 96%	۲	Tyneview Dental Practice	66%
Keyes Eyecare	96%	۲	D.P. Rundle Dentalcare- Fenham	63%
Vision Express UK I	-td 88%	۲	North East Ambulance Service NHS Foundat	59%
F Robson & Co	86%	۲	Westerhope Medical Group	59%
Top 5 Healthwatch rating	gs	Bot	tom 5 Healthwatch ratings	
Grange Dental Cent	(Based on 2 Reviews)	۲	Tyneview Dentar Fractice	n 6 Reviews)

\*\*\*\*

(Based on 1 Reviews)

\*\*\*\*

(Based on 1 Reviews)

\*\*\*\*

(Based on 1 Reviews)

\*\*\*\*

(Based on 2 Reviews)

★ ☆ ☆ ☆ ☆ (Based on 1 Reviews)

(Based on 1 Reviews)

D.P. Rundle Dentalcare- Fenham

Westgate Walk in Centre

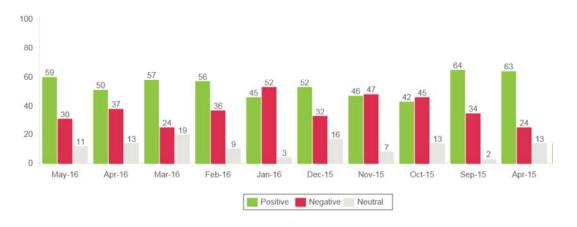
Absolute Quality Care

Cruddas Park Surgery

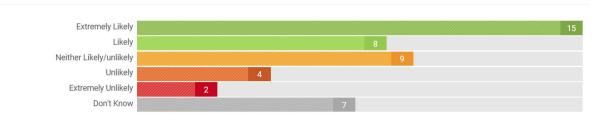
(Based on 3 Reviews)

★★☆☆☆ (Based on 1 Reviews)

#### Sentiment Tracker



## Friends and Family Friends and Family



# March – May 2016 Moodraker reports

Service	Total documents	Positive documents	Negative documents	Total mentions	Positive mentions	Negative mentions
Ambulance	124	57	10	166	93	4
Care home	186	88	5	225	168	10
Clinics	890	301	104	1069	491	137
Dentists	339	105	39	612	294	123
Domiciliary care	48	19	1	49	37	3
GPs	4998	1858	165	4797	3350	243
Hospitals	1226	445	197	1429	529	195
Nurses/nursing	1539	613	37	1595	1214	78
Opticians	32	15	3	68	48	4
Pharmacy	924	250	49	1537	701	164

Mentions: Each occurrence of the topic words that wholly occurs within a noun phrase is identified as a specific mention. These are assigned sentiment scores which contribute to the document level sentiment score.


**Emotions:** Each document is scored for the emotions that are detected within it. Below is a pair of charts showing the distribution of emotions over the entire 30 day period and also over the last 7 days.

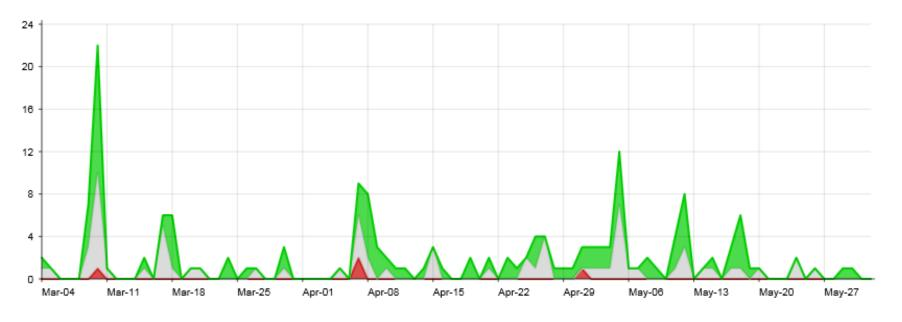
Ambulance **Mentions** Positive mentions peaked at 12 on 10 March. It was as low as 0 on 5 March. Negative mentions peaked at 2 on 7 April. It was as low as 0 on 4 March.

## Emotions



Sentiment Mentions each day





Care homes Mentions Positive mentions peaked at 17 on 3 May. It was as low as 0 on 6 May. Negative mentions peaked at 3 on 25 May. It was as low as 0 on 5 March.

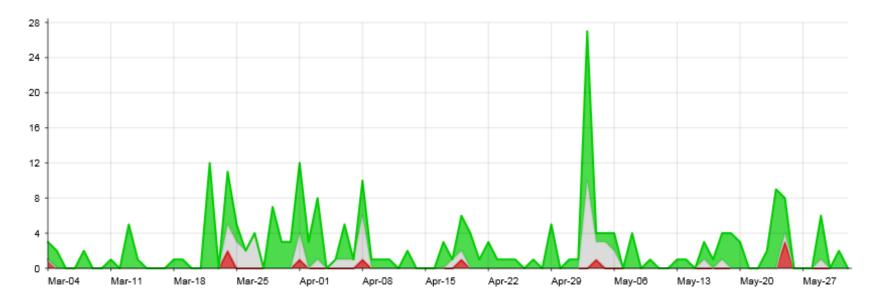
Negatives Neutral Positives

# Shame Happy Unsure Like Dislike Agitation Anger

Sad

Fear



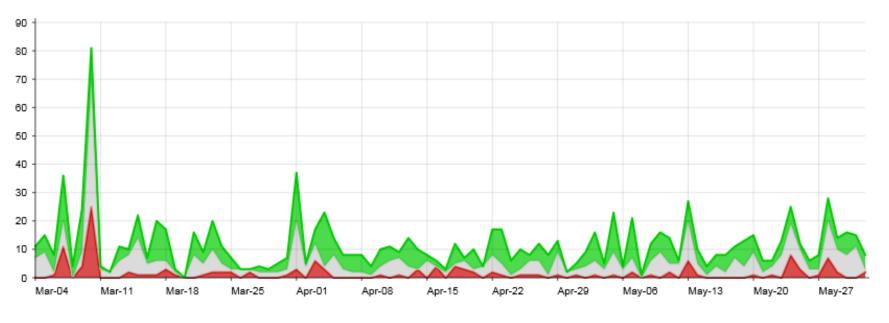


Clinics Mentions Mentions peaked at 19 on 4 April. It was as low as 0 on 12 March. Negative mentions peaked at 25 on 10 March. It was as low as 0 on 4 March.

### Emotions



Sentiment Mentions each day



## Dentists

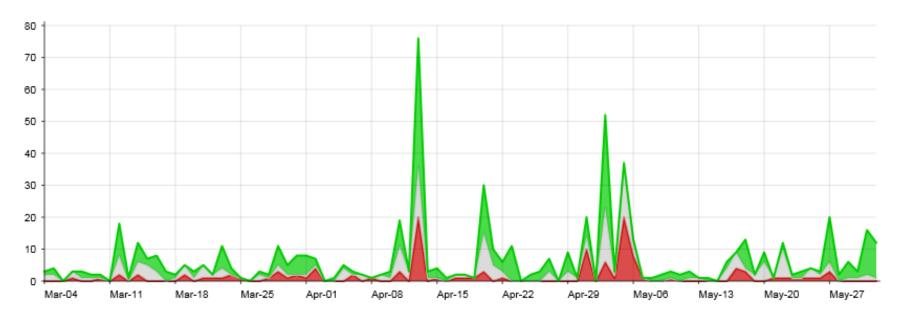
#### Mentions Positive mentions peaked at 40 on 13 April. It was as low as 0 on 6 March. Negative mentions peaked at 20 on 13 April. It was as low as 0 on 4 March.

# Shame Happy Unsure Like Dislike Agitation Anger

Fear

Sad

### Sentiment Mentions each day



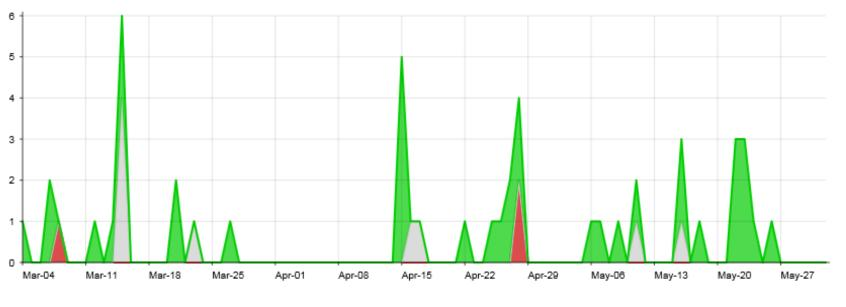
Negatives Neutral Positives



# Shame Calm Unsure Like Dislike Agitation Anger

Sentiment Mentions each day

Sad Fear

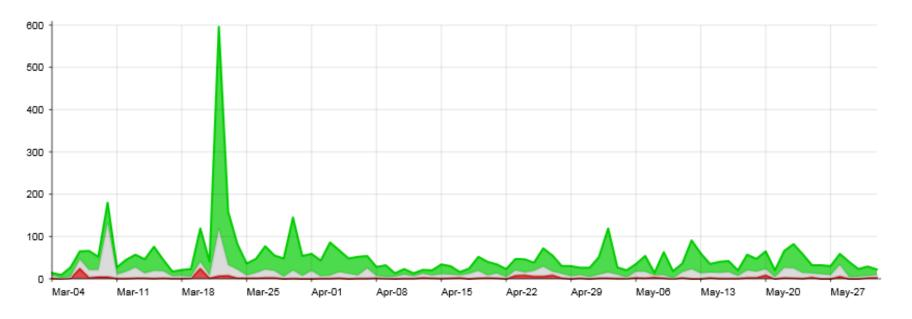


Negatives Neutral I Positives



Sad Fear





#### Negatives Neutral Positives

GPs

Mentions Positive mentions peaked at 479 on 22 March. It was as low as 6 on 4 March. Negative mentions peaked at 25 on 7 March. It was as low as 0 on 5 March.



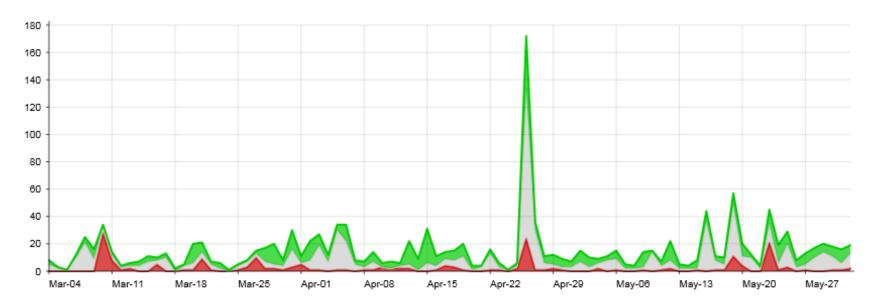
#### Mentions

Positive mentions peaked at 38 on 26 April. It was as low as 0 on 6 March. Negative mentions peaked at 28 on 10 March. It was as low as 0 on 4 March.



Sad Fear

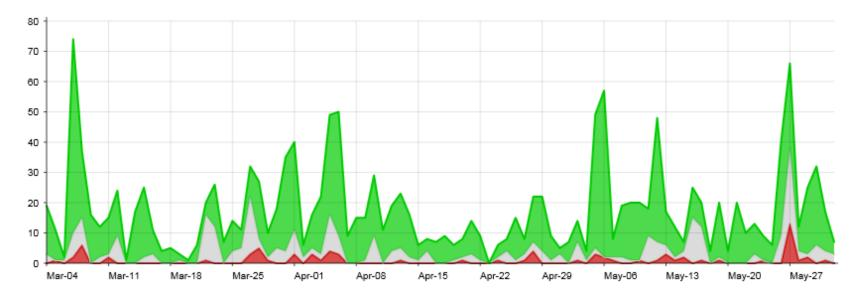






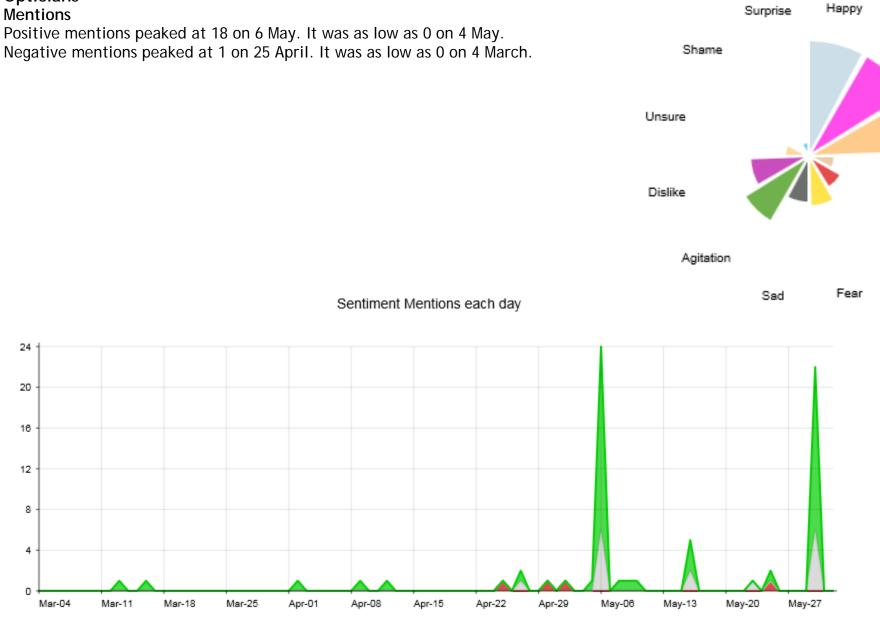
Sad Fear





#### Mentions

Positive mentions peaked at 64 on 7 March. It was as low as 0 on 23 April. Negative mentions peaked at 13 on 27 March. It was as low as 0 on 4 March.





Negatives Neutral Positives

Opticians

Negatives Neutral Positives

Pharmacy

#### Sentiment Mentions each day Fear Sad 280 240 200 160 120 80 40 0 Apr-29 Mar-18 Mar-25 Apr-08 Apr-15 May-20 May-27 Mar-04 Mar-11 Apr-01 Apr-22 May-06 May-13

Mentions Positive mentions peaked at 106 on 4 April. It was as low as 0 on 17 March. Negative mentions peaked at 42 on 4 April. It was as low as 0 on 8 March.



# Summary of key data

Key figures	Previous quarter	This quarter
Contacts via information and	18 in total (phone (14),	19 in total (phone (15),
signposting service	emails (3) and letter (1)	emails (2) and letter (2)
Health and social care survey- young		177
people		
Priorities for 2016–17 public survey		24
What is Healthwatch Newcastle		80
stakeholder survey?		
Ambulance CQC inspection survey		80
Community outreach stalls	17	18
Press articles	7	18
Number of active volunteers	37	27